


16-Port 10/100/1000BASE-T Gigabit Ethernet Switch



Cost-effective Gigabit Solution for Enterprise Backbone and Data Center Networking

PLANET GSW-1601 Gigabit Ethernet Switch provides 16 RJ45 10/100/1000Mbps ports for high-speed network connectivity. It can automatically identify and determine the correct transmission speed and half/full duplex mode of the attached devices with its 16 Gigabit ports that support 9K jumbo frame feature. Therefore, the GSW-1601 can handle extremely large amounts of data transmission in a secure topology linking to a backbone or high-power servers.



High Performance

The GSW-1601 provides a high-performance switch architecture that is capable of providing the non-blocking switch fabric and wire-speed throughput as high as 32Gbps, which greatly simplifies the tasks of upgrading the LAN for catering to increasing bandwidth demands. Besides, the Flow Control function of the GSW-1601 enables routers and servers to directly connect to the Switch for fast and reliable data transfer.

All the RJ45 copper interfaces of the GSW-1601 support 10/100/1000Mbps autonegotiation for optimal speed detection through RJ45 Category 6, 5 or 5e cables. It also supports standard for auto-MDI/MDI-X that can detect the type of connection to any Ethernet device without requiring special straight or crossover cables.

Excellent Traffic Transmission

The GSW-1601 supports Store-and-Forward forwarding scheme to ensure low latency and high data integrity, which eliminates unnecessary traffic and relieves congestion on critical network paths. With an intelligent address recognition algorithm, the GSW-1601 recognizes up to 8K different MAC addresses. The high data throughput and 32Gbps internal switching fabric make it ideal for most Gigabit environments, especially when network is upgraded to a Gigabit environment.

Physical Port

- 16 10/100/1000BASE-T Gigabit Ethernet ports
- · Supports auto MDI/MDI-X function

Layer 2 Features

- Complies with IEEE 802.3, 10BASE-T, IEEE 802.3u 100BASE-TX, IEEE 802.3ab 1000BASE-T Ethernet standards
- Features Store-and-Forward mode with wire-speed filtering and forwarding rates
- Integrated address look-up engine, supporting 8K absolute
 MAC addresses
- · 9K jumbo packet support
- · Power saving ability for Green networking
- · IEEE 802.1Q VLAN packet transparency support
- IEEE 802.3x flow control for full duplex operation and back pressure for half duplex operation
- Hardware-based 10/100BASE-TX, half/full duplex and 1000BASE-T full duplex mode, flow control and autonegotiation
- · Automatic address learning and address aging
- · Supports CSMA/CD protocol

Hardware Features

- 100~240V AC, 0.5A, 50~60Hz universal power input
- · FCC, CE class A compliant



Fanless Design

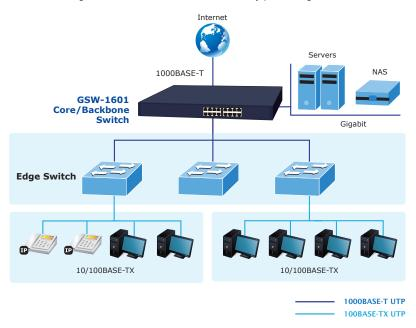
With its good ventilation design, the GSW-1601 is able to operate all along without a fan, thus reducing substantial power consumption and creating a noiseless environment. The GSW-1601 is definitely the best choice for any working environment without affecting its performance.



Applications

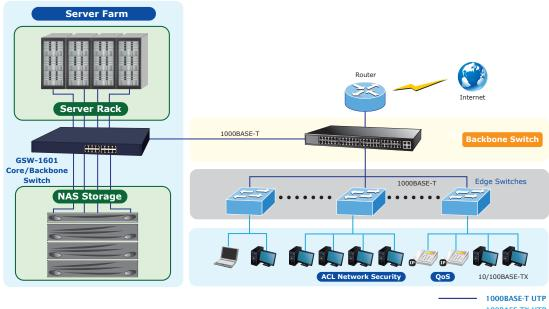
Backbone Switch

With up to 32 Gigabits per second of non-blocking switch fabric, the GSW-1601 can easily provide high bandwidth for both today's and future requirements.



Server Farm Switch

Providing 16 Gigabit Ethernet ports, the GSW-1601 is ideal to be used as a server farm switch connecting to your servers and powerful desktops.



100BASE-TX UTP



Specifications

Product	GSW-1601	
Hardware Specifications		
Hardware Version	8	
10/100/1000BASE-T MDI/MDIX Ports	16	
Throughput (packet per second)	23.8Mpps	
Switch Fabric	32Gbps	
Weight	1.4kg	
Power Consumption/Dissipation	8.6 watts/29 BTU	
Power Requirements	100~240V AC, 0.5A, 50-60Hz	
Dimensions (W x D x H)	440 x 210 x 44mm, 1U height	
Switch Processing Scheme	Store-and-Forward	
Address Table	8K entries	
Jumbo Packet Size	9K	
Flow Control	Back pressure for half duplex IEEE 802.3x Pause Frame for full duplex	
Standards Conformance	TEEL OOL ON T GOOD THAT TO THE GUPLON	
Regulatory Compliance	FCC Part 15 Class A, CE	
Standards Compliance	IEEE 802.3 (Ethernet) IEEE 802.3u (Fast Ethernet) IEEE 802.3ab (Gigabit Ethernet) IEEE 802.3x (Full-Duplex Flow Control) IEEE 802.3az Energy Efficient Ethernet (EEE)	
Environment		
Operating	Operating Temperature: 0~50 degrees C Relative Humidity: 5% to 95% (non-condensing)	
Storage	Temperature: -10~70 degrees C Relative Humidity: 5% to 95% (non-condensing)	

Ordering Information

GSW-1601	16-Port 10/100/1000BASE-T Gigabit Ethernet Switch

Related Products

GSW-2401	24-Port 10/100/1000BASE-T Gigabit Ethernet Switch

Tel: 886-2-2219-9518 Email: sales@planet.com.tw Fax: 886-2-2219-9528 www.planet.com.tw

